

Fund Fact Sheet



Series F

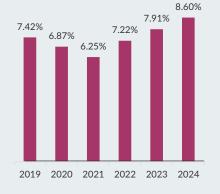
Magenta shares represent ownership in a large, diversified, professionally managed, conservative residential mortgage portfolio. Every Magenta mortgage is secured by quality residential real estate located in strong and stable urban real estate markets in Ontario, with a heavy overweighting of 1st mortgages secured by owner-occupied single-family homes.

Fund Details

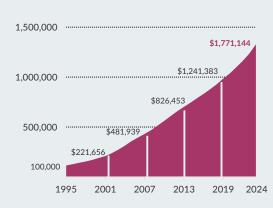
| FundServ Code | MMI402 | Distribution | Monthly |
|-------------------------------------|--------------|----------------------------|--|
| Current Annualized ROI ¹ | 7.11% | Share NAV-Fixed | \$10.00 |
| Highest Annual ROI (2004) | 16.14% | Liquidity | 1 business day ³ |
| ROI Since Inception (1994) | 10.05% | Eligibility | RRSP, TFSA, RRIF, RESP, LIRA & Non-Reg |
| Value of \$1,000 ² | \$17,711.44 | Minimum Initial Investment | \$50,000 |
| Inception Date | June 1, 1994 | Auditor | Ernst & Young |

Performance History⁴

Shareholder ROI Annual %



Growth of \$100,000 invested at start date 30 years ended October 31, 2024



Average Annual Compounded Return

| Period | Return |
|---------------------------|--------|
| 1 year | 8.60% |
| 2 year | 8.25% |
| 3 year | 7.91% |
| 5 year | 7.37% |
| 10 year | 7.18% |
| 15 year | 7.64% |
| Since Inception (30 year) | 10.05% |

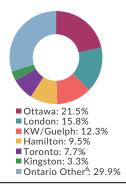
Portfolio Makeup⁵

Security Rank & Mortgage Type



Residential 2nd: 11.1%

Geographic Region



| Portfolio Principal Balance | \$415,151,476 |
|-------------------------------------|---------------|
| Mortgages Outstanding | 857 |
| Weighted Average Term to Maturity | 226 days |
| Portfolio Loan-to-Value Ratio | 68.2% |
| First Mortgages Portfolio Weighting | 88.04% |
| Urban Mortgages | 88.9% |
| | |



Raj Acharya, CFA Vice President, Capital Markets racharya@magentacapital.ca Direct: (613) 408-5800 Toll-free: 1-888-267-1744 www.magentacapital.ca

Based on current monthly dividend with dividends reinvested

²Value of \$1,000 invested at inception in Class/Series A shares June 1, 1994, with annual ROI increased by .50% through 2011; converted to Series 2 (now Series F) shares 2012-2023.

shares 2012-2023.
3See Offering Memorandum for terms
4For fiscal year end October 31, 2024.

For fiscal year end October 31, 2024.

⁵Portfolio information of the Magenta Mortgage Investment Limited Partnerships as of May 31, 2025 ⁶Urban, small centre, and rural

^{*}This fact sheet does not constitute an offer to sell securities and should be read in conjunction with the offering memorandum dated November 6th, 2024, available for download at this link or from our office. Investors should read the offering memorandum before investing. The foregoing historical performance achieved by the Corporation is not a guarantee of future results.